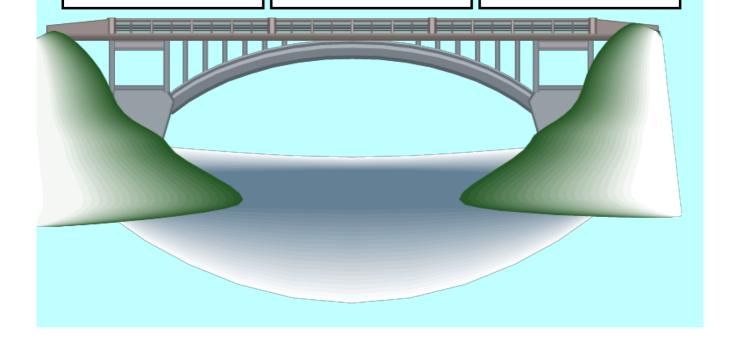
Tuesday 5th January 2021

LO: To use effective descriptions



Success Criteria

- 1: I can use a dictionary and thesaurus to collect vocabulary.
- 2: I use specific language suited to the subject.
- 3: I can edit my work to improve the meaning.





TASK 1: What words could you use to describe the dragon in this picture?

Either print off the dragon picture or draw your own in your book, then make a list of words to describe the dragon.

Use a dictionary or thesaurus (if you have on) to help you come up with some impressive and imaginative words.



Are any of these words the same as yours? Choose your favourites and add them to your list.

fierce

scaly

snake-like

daggerlike teeth

brutal

spinechilling creature



beastly

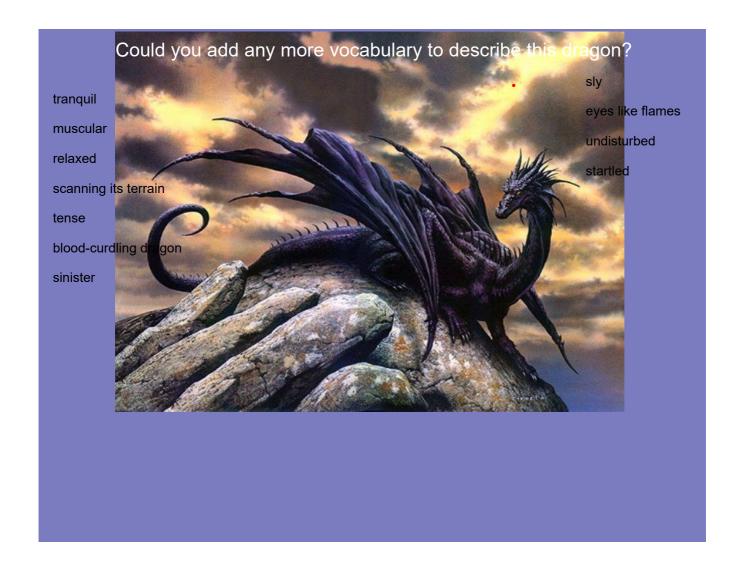
emerald green

smooth scales

blood-thirsty eyes

agitated

menacing



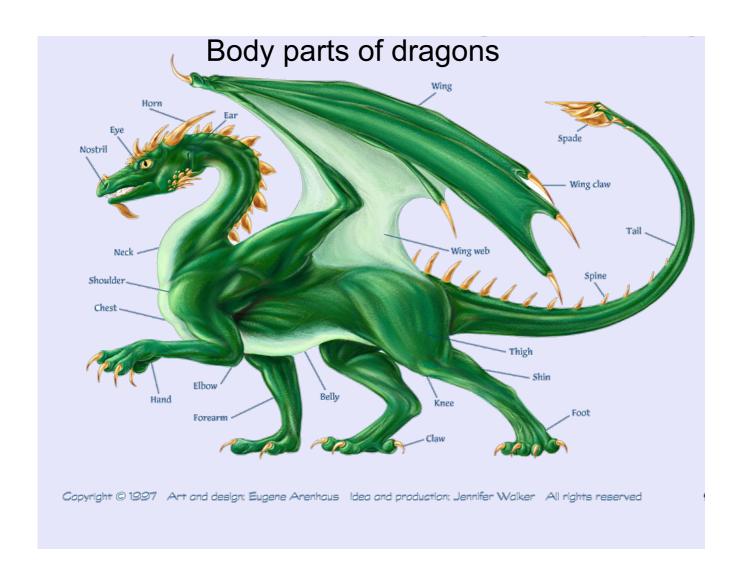
What vocabulary would you add to this picture?



muscular arms
pulsating veins
protecting a pile of gold and jewels
ruby scales
scarlet red
killer
unfriendly

dangerous

malicious



TASK 2: use your dragon vocabulary to write sentences to describe the different dragon body parts.

Choose five different parts of the dragon and write a descriptive sentence.

Some examples are given on the next slides.

It has nostrils.

Remember to include as much description as you can in each sentence.

Smoke comes out of its nostrils.

Wisps of grey smoke drifted out of its nostrils.

It has scales.

Its scales are smooth and shiny.

Its scales were so shiny I could see the reflection of my sword glistening in the smooth surface.

FROST_DRAGON_BY_PAIGE_AND_COURTNEY.docx

FROST_DRAGONS_jake_and_Megan.docx

The_Frost_Dragon_Jack_Har_and_Alice.docx

Tibetan_dragon_phoebe.docx

THE MANCHESTER RIDGE-BACK report.docx

plan non chron report.docx

the life of a dragon.doc

tag_questions_present_simple.pdf

the life of a dragon edited.doc