Friday 8th January 2021

LO: To edit and re-draft my own writing



Success Criteria



- 1:I can use a thesaurus and a dictionary for ideas and checking
- 2: My writing is coherent (makes sense) and accurate
- 3: I can edit my work to make changes to help the reader

What is wrong with these otherwise good sentences?

It's amethyst scales beamed against the bright sunlight, as it scanned the horizon, searching for its delicious prey.

The dragon, with electrifying blue wing's, blazed through the sky.

The sun was setting on the mountain tops of dragonmania, a dragon was Perched on the edge of an ice cliff.

As the sun rose the dragon perched over the cliff-side rock - waiting for its prey to come by.

What is wrong with these otherwise good sentences?

It's amethyst scales beamed against the bright sunlight, as it scanned the horizon, searching for its delicious prey.

It's = it is Its = possession Apostrophe not needed for plurals.

The dragon, with electrifying blue wings, blazed through the sky.

Apostrophe not needed for plurals.

The sun was setting on the mountain tops of **@**ragonmania, a dragon was **P**erched on the edge of an ice cliff.

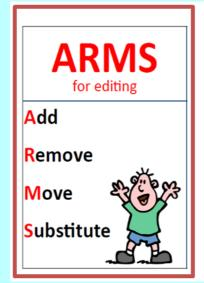
Unnecessary capital letter.

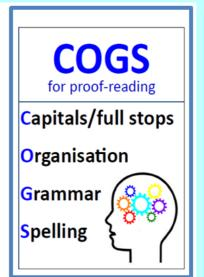
Comma to separate clauses.

As the sun rose the dragon perched over the cliff-side rock - waiting for its prey to come by.

Now find a different coloured pen/pencil (green would be best) and use your Arms and Cogs to carefully edit your work to make improvements.

TARGET: try and include one of each of the different ways of editing: add, remove, move, substitute





Things we are looking for:

- accuracy spellings and basic punctuation
- a range of more advanced punctuation

() - ; , :

• relevant similes and metaphor

pounce glistening glimmering opened beginning disturbing amethyst sapphire spread perched fearsome of/off rhythm terrible unsteadily emerald


• Coherent and cohesive - tense, links, pronouns

Once you have edited your dragon description, you now need to write your final draft up in neat.

Remember to use your best cursive handwriting.

Choice 1: print off a copy of your chosen dragon and write your description on the page then add colour to your dragon picture.

Choice 2: write your description on a separate page and then draw your own dragon picture around it. Finally add colour to finish.



FROST_DRAGON_BY_PAIGE_AND_COURTNEY.docx

FROST_DRAGONS_jake_and_Megan.docx

The_Frost_Dragon_Jack_Har_and_Alice.docx

Tibetan_dragon_phoebe.docx

THE MANCHESTER RIDGE-BACK report.docx

plan non chron report.docx

the life of a dragon.doc

tag_questions_present_simple.pdf

the life of a dragon edited.doc